

36 Thunder Lane, Thorpe St Andrew, Norwich NR7 0PX
Telephone: 01603 300552
www.honeyguide.co.uk E-mail: chris@honeyguide.co.uk

# Bugs and Beasties of the Western Rhodopes (a photoguide to some lesser-known species) by Chris Gibson and Judith Poyser

chrismothman@btinternet.com



At Honeyguide, we aim to help you experience the full range of wildlife in the places we visit. Generally we start with birds, flowers and butterflies, but we don't ignore 'other invertebrates'. In the western Rhodopes they are just so abundant and diverse that they are one of the abiding features of the area.

While simply experiencing this diversity is sufficient for some, as naturalists many of us want to know more, and in particular to be able to give names to what we see. Therein lies the problem: especially in eastern Europe, there are few books covering the invertebrates in any comprehensive way. Hence this photoguide – while in no way can this be considered an 'eastern Chinery', it at least provides a taster of the rich invertebrate fauna you may encounter, based on a couple of Honeyguide holidays we have led in the western Rhodopes during June. We stayed most of the time in a tight area around Yagodina, and almost anything we saw could reasonably be expected to be seen almost anywhere around there in the right habitat.

Most of the photos were taken in 2014, with a few additional ones from 2012. While these creatures have found their way into the lists of the holiday reports, relatively few have been accompanied by photos. We have attempted to name the species depicted, using the available books and the vast resources of the internet, but in many cases it has not been possible to be definitive and the identifications should be treated as a 'best fit'.

Indeed, in some cases it is not strictly possible to be certain of identification without microscopic or even internal examination, which relies on actual specimens rather than photos. That, in our view, is incompatible with the enjoyment of these natural riches. We consider ourselves to be advocates of ethical entomology, and believe that the welfare of the subject overrides the need for taking specimens for absolutely definitive identification. No killing, no pins – just photos.

What follows is therefore a snapshot of the sometimes overlooked invertebrates of the western Rhodopes in June. The adult stages of butterflies are not included, as they are well provided for in readily-available books; likewise macro-moths, apart from those which are not found extensively in Britain or western Europe. The photos are not always the highest quality, but hopefully will act as a guide to what may be found.

TABLE OF CONTENTS		
ORDER	FAMILY	PAGE
COLEOPTERA – BEETLES	Cerambycidae – Longhorn Beetles	3 & 4
	Scarabeidae – Chafers	4
	Coccinellidae – Ladybirds	5
	Chrysomelidae – Leaf- and Flea-beetles	5 & 6
	Malachiidae – Malachite Beetles	6
	Cantharidae – Soldier Beetles	6
	Curculionoidea – Weevils	7
	Meloidae – Oil-beetles	7
	Other beetle families	8
HEMIPTERA – BUGS	Pentatomoidea – Shield-bugs	9
	Coreidae - Squash-bugs	10
	Pyrrhocoridae – Fire-bugs	10
	Rhopalidae - Scentless Plant-bugs	10
	Lygaeidae – Ground-bugs	10
	Miridae – Plant-bugs	11
LEPIDOPTERA – BUTTERFLIES & MOTHS		12-15
DIPTERA – FLIES	Syrphidae – Hoverflies	16
	Bombyliidae – Bee-flies	17
	Aslidae – Robber-flies	17
	Tephritidae – Picture-winged Flies	18
	Other families	18
HYMENOPTERA – BEES, WASPS & ANTS		19
ODONATA - DRAGONFLIES & DAMSELFLIES		20
ORTHOPTERA – GRASSHOPPERS & CRICKETS		21 & 22
OTHER INSECT ORDERS		23
MOLLUSCS		24
SPIDERS		24-26
LEAF-MINES		27
GALLS		27 & 28

#### **COLEOPTERA - BEETLES**

A very large group of insects, many of the beetles are small and/or difficult to identify, especially from photographs. However, for some families (eg Longhorns and Chafers), their size, shape, colour and pattern is often sufficient to secure a name, while for some of the more diverse families, the food plant and/or habitat can be a considerable help.

# Cerambycidae - Longhorn Beetles

The most attractive group of beetles, often relatively large, with more-or-less long antennae, longhorns are also of considerable conservation significance. A large proportion have larvae which live by boring into dead wood, and are important indicators of ancient or continuously wooded habitat. In Europe, their diversity is greatest in central and eastern parts and there are several websites from those areas which are a superb identification resource.



Agapanthia kirbyi



Agapanthia cynarae



Agapanthia intermedia



Agapanthia violacea



Stenurella septempunctata



Stenurella melanura



Dinoptera collaris



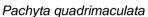
Paracorymbia maculicornis



Phytoecia nigripes

# Cerambycidae - Longhorn Beetles (cont'd)







Rutpela maculata



Dorcadion pedestre



Monochamus sartor



Rhagium inquisitor



Longhorn sp.

#### Scarabeidae - Chafers

Rather dumpy, sometimes quite large beetles, chafers are distinguished by their antennae, the end segments of which are expanded into flattened plates which lie together, giving the appearance of a terminal club. Chafer larvae are generally subterranean grubs, feeding on roots.



Cetonia aurata Rose chafer



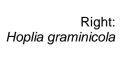
Eupotosia mirifica



Oxythyrea funesta



Hoplia argentea





# Coccinellidae - Ladybirds

Well-known beetles, usually feeding upon aphids and other insects. Some species are notoriously variable in colour and spotting.



Coccinella septempunctata 7-spot ladybird



Psyllobora vigintiduopunctata 22-spot ladybird



Subcoccinella vigintiquattuorpunctata 24-spot ladybird





Left: Harmonia axyridis Harlequin Ladybird (two colour forms)

# Chrysomelidae - Leaf- and Flea- beetles



Chrysolina polita



Chrysomela populi (adults) (larva) Red Poplar Leaf-beetle

Sometimes large, with often bright or metallic colours, but there are very many of them. Food plant is a good clue to identity. Flea-beetles have swollen, muscular hind-legs, allowing them to jump well.



Chrysolina graminis Tansy Beetle



Chrysolina fastuosa



Chrysomela aenea Alder Leaf-beetle

# Chrysomelidae - Leaf- and Flea- beetles cont'd



Leptinotarsa decemlineata Colorado Beetle



Crepidodera aurata Willow Flea-beetle

#### Malachiidae - Malachite Beetles

Often to be seen sitting on flowers, where they eat pollen, nectar and other visiting insects, Malachite Beetles are often brightly coloured and/or metallic. Typically the abdomen protrudes beyond the end of the wing-cases. The unidentified species has some resemblance to *Malachius aeneus* (Scarlet Malachite-beetle), a rare British species, although the scarlet colour is not extensive enough.



Malachius bipustulatus Common Malachite Beetle



Malachius scutellaris



Malachius sp.

# Cantharidae - Soldier Beetles

Soldier Beetles, often patterned in red (or orange) and black, are a familiar sight on meadow flowers, especially those like umbellifers or members of the daisy family that have 'open' flowers which don't use floral structures to restrict the range of insect visitors and pollinators.

Although not shown here, another common species in the Rhodopes is *Rhagonycha fulva*, the 'Hogweed Bonking-beetle', which really lives up to its informal name, and is orange-red, with dark brown patches at the end of its wingcases.



Cantharis livida



Cantharis rustica

# Curculionoidea - Weevils

Despite being a readily recognisable group, with a more-or-less elongate snout and elbowed antennae, weevils in the families which make up the superfamily Curculionoidea are very difficult to identify: there are simply so many of them, they are often rather small, and the differences between species can be very subtle. Even the larger ones (see *Lixus* and *Liparus* below) proved impossible to track down specifically.





Pissodes pini

? Otiorhynchus sp.

Liparus sp.



Left: *Lixu*s sp.



Right: Another *Lixus* sp.



Left: *Phyllobius* sp.



Right: Weevil sp.

# Meloidae - Oil-beetles

A family named after the pungent oily liquid within their body, which can be secreted in defence against predators.



Cerocoma cf. schaefferi



Mylabris polymorpha

# Other beetle families

The ground-beetle *Carabus intricatus* was one of the largest beetles we have ever seen, being around 4cm in length, with lovely purple reflections.



Anthaxia helvetica (Buprestidae)



Prosternon tessellatum (Elateridae)



A click beetle (Elateridae)



Trichodes apiarius (Cleridae)



Trypocopris vernalis (Geotrupidae)



Carabus intricatus (Carabidae)

# **HEMIPTERA - BUGS**

The true bugs all have sucking mouthparts, to feed on the contents of animal or plant tissues. The nymphal (immature) stages are often rather different in appearance from the adults, and readily recognisable.

# Pentatomoidea - Shield-bugs



Carpocoris purpureipennis (adult)

(nymph)



Peribalus strictus Vernal Shield-bug



Dolycoris baccarum (adult) (nymph)

Hairy Shield-bug



Tritomegas sexmaculatus Rambur's Pied Shield-bug



Pentatoma rufipes (nymph) Forest Bug



Eysarcoris venustissimus Woundwort Shield-bug



Eurydema ornata



(pale morph)



Graphosoma italicum 'Millwall Bug'

The two species above are example of insects which show typical red-and-black warning colouration, alerting potential predators to their noxious defensive chemicals. There are also several examples of this in other bug families (see next page).

# Coreidae - Squash-bugs



Coreus marginatus Dock Bug



Syromastus rhombeus Rhombic Leather-bug

# Pyrrhocoridae - Fire-bugs



Pyrrhocoris apterus Firebug (adult)

(nymph)

# Rhopalidae - Scentless Plant-bugs



Corizus hyoscyami

# Lygaeidae – Ground-bugs



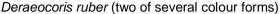
Lygaeus equestris



Lygaeus saxatilis

# Miridae - Plant-bugs







Lygus sp.

All of the families above are members of the Sub-Order **Heteroptera**, in which the front wings of the adult are partly leathery and partly membranous. The remaining families are in the 'Homoptera', in which the front wings are either all hardened or all membranous. 'Homoptera' consists of two Sub-Orders: **Auchenorrhyncha** (cicadas and hoppers, as below, whose forewings are usually leathery and pigmented) and **Sternorrhyncha** (aphids, plant lice, white-flies and scale-insects, which, if they have wings, are all membranous, and often lack significant pigmentation). Also, the Auchenorrhyncha have short, bristle-like antennae, whereas those of the Sternorrhyncha are longer, and hair-like.



Aphrophora alni Alder Spittle-bug (Aphrophoridae)



Cercopis vulnerata (Cercopidae)

Froghoppers in the Aphrophoridae are often conspicuous as nymphs: they secrete the surplus plant fluids as 'cuckoo-spit', defence for the soft-bodied nymphs against environmental extremes. Those fluids are considered to be surplus as they need to process large volumes of the sap in order to gain sufficient nitrogenous compounds for growth.



A leafhopper (Cicadellidae)



A cicadellid nymph

While leafhoppers often have distinctive dark markings on the head, thorax or wings, there are no readily available guides to the huge number of European species.

#### **LEPIDOPTERA – BUTTERFLIES & MOTHS**

Adult **Butterflies** are not included in this guide, as there is a plethora of readily-available guides to them throughout Europe. The early stages are however less well covered. The two species shown are distinctively fritillaries, from their complex protuberances; the foodplant is also a helpful guide to their identity.





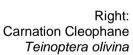
Above: Twin-spot Fritillary on Medick

Left: Lesser Spotted Fritillary on Mullein

Likewise many of the **Macromoths** are to be found in the British and western European guides, so the ones shown here are those which are not. That is, apart from the burnets (including foresters) and superficially similar ninespotteds, which are notoriously variable and often difficult to identify – all of those we photographed are shown.



Left: Acronicta cinerea







Mountain Marble Elophos dilucidaria



Dotted Wave Idaea rufaria



Woodland Burnet Zygaena osterodenis



Slender Scotch Burnet Zygaena loti



Scarce Forester Adscita globulariae



Nine-spotted Moth Syntomis phegea

Nine-spotted caterpillar



Krueger's Nine-spotted Moth Syntomis kruegeri



Hyaline Brown Burnet Dysauxes famula

Bottom of the lepidopteran pile however are the **Micromoths**: their small size, numerous species, and a near-absence of comprehensive identification books and websites mean they are often overlooked. But what a shame! The photos below indicate that some are indeed identifiable, and many are exquisitely beautiful.



Chrysocrambus craterella



Pyrausta cingulata



Large White Plume Pterophorus pentadactylus



Triangle Plume Platyptilia gonodactyla



Epiblema turbidana



Epiblema sticticana



Dichrorampha petiverella



Olethreutes arcuella



Isophrictis anthemidella

The next two demand some explanation. *Coleophora* species are case-bearing moths, whose larvae construct distinctive protective cases from the tissue of their food-plant, while *Taleporia* is one of the bag-worms (Psychidae) in which the larva, pupa (and in some species, flightless adult females) inhabit a silken tube which is adorned with detritus from their surrounding environment.



Coleophora vibicella



Taleporia tubulosa

Finally, a couple of attractive micros which have hitherto evaded our effort at identification:



? Mompha sp. ?



?

# **DIPTERA - FLIES**

Hoverflies and bee-flies are perhaps the two families of true flies which most grab one's attention, from their habits of resting conspicuously on flowers or sunny patches of ground respectively, often with distinctive hovering flight-action. These are followed by a small selection of species from the many other families of flies.

# Syrphidae - Hoverflies



Volucella pellucens



Eristalis pertinax



Melanostoma scalare



Syrphus ribesii



Sphaerophoria cf. scripta



Syrphidae sp.

# Bombyliidae - Bee-flies

All are parasitoids in the nests of bees and wasps, their larvae eating the host larvae. The lower four species are fearsome-looking with strongly marked wings, resembling Horse-flies, but they are not biters.



Bombylius minor



Left: Hemipenthes morio



Right: Hemipenthes maura



Left: Exoprosopa capucina



Right: Anthrax anthrax

# Aslidae - Robber-flies



Dioctria atricapilla



Neoitamus socius

# Tephritidae – Picture-winged Flies



Urophora quadrifasciata



Xyphosia sp.

# Other families



A couple of Parasitic-flies (Tachinidae) – usually parasitic upon lepidopteran larvae



Sicus ferrugineus a Thick-Headed Fly (**Conopidae**)



Sepsis sp. an Ensign-fly (**Sepsidae**)



A Grass-fly (Chloropidae)

# **HYMENOPTERA - BEES, WASPS & ANTS**

Our biggest blind-spot among the major insect groups, the Hymenoptera constitute probably the largest Order of insects in the area. Bumblebees *Bombus* spp., Honeybees *Apis mellifera* and Wood Ants *Formica rufa* were abundant but somehow evaded our cameras.

Otherwise, there were numerous parasitic wasps, sawflies and solitary bees and wasps, all of which require considerably greater expertise than ours for identification.



A parasitic wasp



A sawfly Tenthredo cf. mesomela



A sawfly larva



? A solitary wasp?



A long-horned bee Eucera sp.

# **ODONATA - DRAGONFLIES & DAMSELFLIES**

Although well covered in several books, the Odonata of the region include several less familiar forms and species among those we see at home.



Southern Skimmer Orthetrum brunneum



Four-spotted Chaser Libellula quadrimaculata



Eastern Spectre Caliaeschna microstigma



White-legged Damselfly Platycnemis pennipes



Southern Beautiful Demoiselle Calopteryx virgo meridionalis

# **ORTHOPTERA - GRASSHOPPERS & CRICKETS**

Along with Longhorn Beetles, the Orthoptera are perhaps the most remarkable group of 'other insects' we encounter in the Rhodopes, in terms of their unfamiliarity, diversity and sheer abundance.

Field Crickets are ubiquitous, although more often heard than seen:



Field Cricket Gryllus campestris

Likewise, there are numerous grasshoppers, including this large species from the steppe grassland of Bessapari:



Asiotmethis limbatus

But the bush-crickets are most noticeable, and most easily photographed:



Pholidoptera aptera female



male

Pholidoptera cf. femorata



Rhacocleis neglecta



Wart-biter
Decticus verrucivorus



Decticus albifrons



Poecilimon thoracicus



Poecilimon macedonicus



Poecilimon orbelicus



Speckled Bush-cricket Leptophyes punctatissima



Leptophyes cf. albovittata



Saw-tailed Bush-cricket Polysarcus denticauda



Psorodonotus fieberi Abundant in the Rhodope Lily field at Stoykite



Isophya sp.



Isophya speciosa



Ephippiger sp.

#### **OTHER INSECT ORDERS**

Representatives of several other small Orders are occasionally encountered.







Panorpa meridionalis (**Mecoptera**) – a scorpion-fly with more heavily spotted wings than the three British species. These examples are all females, and so lack the distinctive scorpion-like tail of the male; the extended snout is used to extract flies out of spiders' webs.

Species in the Order **Neuroptera** (lacewings and allies) range from the familiar (though very similar) green lacewings to the often colourful and dramatic ant-lions and ascalaphids. Ascalphids are most often seen whizzing around in sunny weather and rarely at rest. The unfortunate individual below right was dead and being demolished by ants, the ultimate act of revenge, given that its larvae are predators of ants.



Chrysopa carnea a green lacewing



Pennant-winged Ant-lion Nemoptera sinuata



Libelloides macaronius an ascalaphid

Raphidioptera is a small Order of woodland insects which share a distinctive adult characteristic of an elongate thorax which can be held upright, resembling a striking snake, hence the name snake-flies.



Phaeostigma notata

Two Orders with aquatic early stages, the mayflies **Ephemeroptera** and stoneflies **Plecoptera** have little in the way of easily-accessible identification resources, and so remain unidentified. Both have long 'tails' but stoneflies are flattened, whereas mayflies hold their wings vertically at rest.



A mayfly

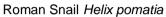


A stonefly

# **MOLLUSCS**

Just a couple of species we were able to identify, one very familiar and readily recognisable by virtue of its size.







Zebrina detrita

# **SPIDERS**

For us, the most attractive and distinctive spiders are the **crab-spiders**, which tend to sit around on flowers, sometimes camouflaged to match the flower colour, waiting for their unsuspecting prey to arrive.



Heriaeus hirtus



Diaea dorsata



Thomisus onustus



Xysticus cristatus



Synaema globosum



Misumena vatia (male)

# Another well-known family, masters of the art of web construction, are the **orb-web spiders**:



Garden Spider Araneus diadematus



Araneus angulatus



Oak spider Aculepeira ceropegia



Cucumber Spider Araniella cucurbitina

# The rest of the spiders here are single species from a diverse range of families, characterised by different hunting or feeding habits:



Agelena orientalis - a funnel-web spider



Ladybird Spider Eresus cinnaberinus



Evarcha falcata - a jumping spider



Oxyopes heterophthalmus – a lynx-spider



Enoplognatha ovata – a comb-footed spider. Also comes in white, red and striped forms.



Tetragnatha extensa – a stretch-spider

#### **LEAF-MINES**

Some insects are so small that they live, usually in the larval stages, between the upper and lower surfaces of a leaf, eating the internal tissues and creating a leaf-mine. Such mines are usually identifiable by a combination of the plant affected and the form of the mine – most leaf-miners have a defined host range, often just a single species.

Leaf-miners come from several Orders of insects, including Lepidoptera, Coleoptera and Diptera: the ones shown here are all fly mines.



Aulagromyza cornigera on Honeysuckle



Phytomyza fulgens on Wild Clematis



Left: Phytomyza spondylii on Hogweed



Right: Chromatomyia syngenesiae on Sow-thistle

# **GALLS**

Another expression of the interaction between organisms and disciplines, galls are abnormal growths in plants triggered by the interaction with another organism. Gall-causers include insects, mites, fungi and bacteria; while the causers are often microscopic, they are often identifiable through a combination of the host plant and the symptoms (form, location, colour etc).

# Mite galls



Aceria exilis on Lime



Nail-gall Eriophyes tiliae on Lime

# Mite galls (cont'd)



Eriophyes diversipunctatus on Aspen



Phyllocoptes populi on Aspen

# Sawfly galls - all on Willows



Pontania proxima



Pontania pedunculi



Pontania virilis

# Gall-wasp galls



Robin's-pincushion Diplolepis rosae on Rose

# Gall-midge galls



Mikiola fagi on Beech